Yale Mortice

The Yale name has been synonymous with mortice locks for over one hundred and seventy five years. Today Yale offer a comprehensive range for both architectural specification and residential use. These include lever and cylinder locks, some kitemarked to BS3621 for use on external doors as well as standard variants for internal and general purpose doors.

FEATURES & FUNCTIONS

Deadlocking

Locking the bolt so that it cannot be forced back.



Automatic

(every time the door is closed it is deadlocked)



Key

(external operation)



Kev

(internal operation)



Thumbturn

Bolt through fixing



Handles



Security Rose

Operating mechanism

the means by which the lock is operated




Lever



Euro Cylinder

WHAT IS BACKSET?

- This is the measurement from the edge of the door to the centre of the keyhole.
- Locks with different backsets are available depending upon application.
- 2½" and 3" case sizes available.



Locking mechanism

the means by which the door is held closed



Latch



Deadlocking Latch



Deadbolt



Clawbolt



WHAT ARE CENTRES?

- This is the measurement from the centre of the 'follower', which operates the handles, to the centre of the keyhole.
- In the UK this is commonly 57mm, although other sizes are available.



SECURITY RATING

Throughout this section the product headers are colour coded to reflect the products security rating.

These are as follows:



MAXIMUM SECURITY



HIGH SECURITY



STANDARD SECURITY




PM550 5 lever sashlock





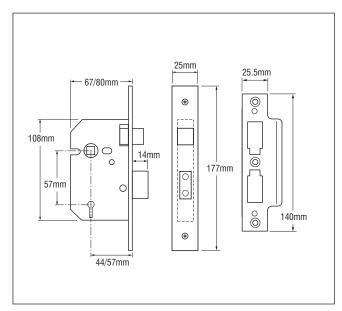






- 5 lever mechanism
- Deadbolt locked or unlocked by key from either side
- 14mm anti-drill deadbolt

- Latchbolt withdrawn by lever handle from either side
- Pierced to accept bolt through furniture
- Suitable for use on external doors



Prod Code	Item Description	Finish
P-M550-PB-65	PM550 5 LEV.SASHLOCK 2 1/2" PB	PB
P-M550-PB-78	PM550 5 LEVER SASHLOCK 3" PB	PB




PM552 5 lever deadlock



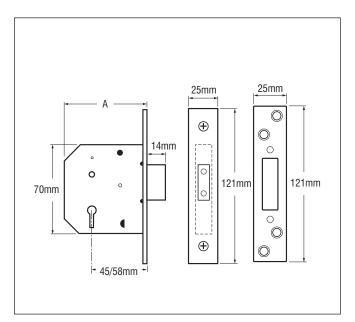






- 5 lever mechanism
- Deadbolt locked or unlocked by key from either side
- 14mm anti-drill deadbolt

• Recommended for use on a front door in conjunction with a Yale BS nightlatch



Prod Code	Item Description	Finish
P-M552-PB-65	PM552 5 LEV DEADLOCK 2 1/2" PB	PB
P-M552-PB-78	PM552 5 LEV.DEADLOCK 3" PB	PB




3100 Cylinder operated sashlock

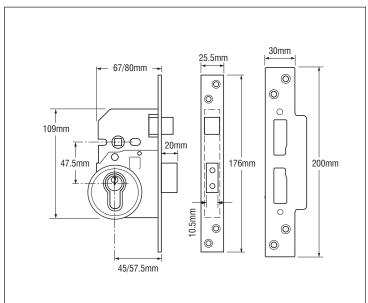








- Manufactured to the same high specification as the BS X3000 Mortice
- · High security lockcase
- This heavy duty mortice lock case accommodates most euro profile cylinders
- Deadbolt locked or unlocked by cylinder key or cylinder turn
- Latchbolt withdrawn by lever handle




Prod Code	Item Description	Finish
B-3100-PB-64	3100 HI-SEC SASHCASE 2 1/2"	PB
B-3100-SSS-64	3100 HI-SEC SASHCASE 2 1/2"	SS
B-3100-PB-76	3100 HI-SEC SASHCASE 3"	PB
B-3100-SSS-76	3100 HI-SEC SASHCASE 3"	SS



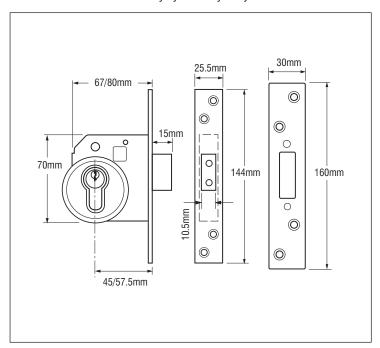
3120 Cylinder operated deadlock







- Manufactured to the same high specification as the X3020
- · High security lockcase
- This heavy duty mortice deadlock case accommodates most euro profile cylinders
- · Deadbolt locked or unlocked by cylinder key or cylinder turn



Prod Code	Item Description	Finish
B-3120-PB-64	3120 HI-SEC DEADCASE 2 1/2"	PB
B-3120-SSS-64	3120 HI-SEC DEADCASE 2 1/2"	SS
B-3120-PB-76	3120 HI-SEC DEADCASE 3"	PB
B-3120-SSS-76	3120 HI-SEC DEADCASE 3"	SS



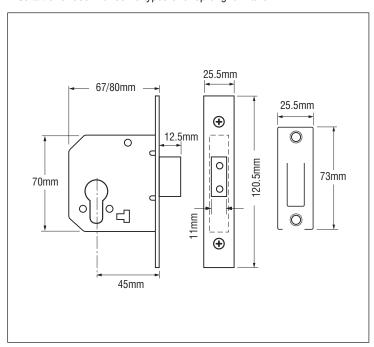
3320 Cylinder operated deadlock







- Deadbolt locked or unlocked by cylinder key or cylinder turn
- Pierced to accept bolt through furniture
- Suitable for use with some types of unsprung furniture
- Case only recommended use with X6
- · Visi packed



Prod Code	Item Description	Finish
P-3320-PB-64	P3320SECDEADLOCK21/2"PB	PB




3200 Cylinder operated sashlock



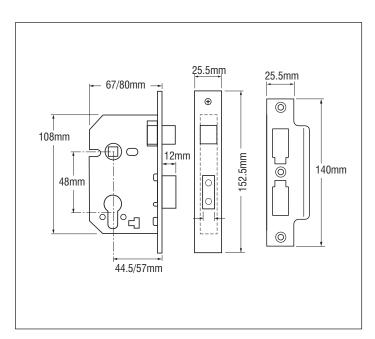






- Deadbolt locked or unlocked by cylinder key or cylinder turn
- Latchbolt withdrawn by lever handle
- Pierced to accept bolt through furniture

- Suitable for use with some types of unsprung furniture
- Case only recommended use with X6




Prod Code	Item Description	Finish
B-3200-PB-64	3200 SEC SASHCASE 2 1/2" PB	PB
B-3200-SSS-64	3200 SEC SASHCASE 2 1/2" SS	SS
B-3200-PB-76	3200 SEC SASHCASE 3" PB	PB
B-3200-SSS-76	3200 SEC SASHCASE 3" SS	SS



3220 Cylinder operated deadlock

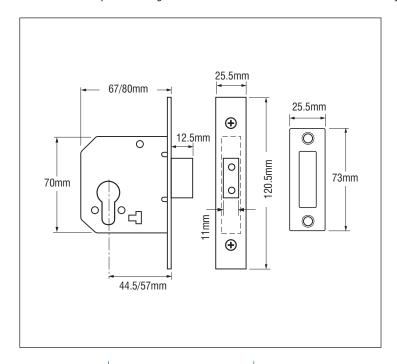






- Deadbolt locked or unlocked by cylinder key or cylinder turn
- · Pierced to accept bolt through furniture

- Suitable for use with some types of unsprung furniture
- Case only recommended use with X6



Prod Code	Item Description	Finish
B-3220-PB-64	3220 SEC DEADCASE 2 1/2" PB	PB
B-3220-SSS-64	3220 SEC DEADCASE 2 1/2" SS	SS
B-3220-PB-76	3220 SEC DEADCASE 3" PB	PB
B-3220-SSS-76	3220 SEC DEADCASE 3" SS	SS